

Executive Summary

Grants and Contracts Activity

Fiscal Year 2000 - 2001

Office of Sponsored Programs and Research Bowling Green State University 106 University Hall Bowling Green, Ohio 43403-0183 Telephone: (419) 372-2481 E-Mail: spar@bgnet.bgsu.edu

Website: http://www.bgsu.edu/offices/spar

Office of Sponsored Programs and Research 106 University Hall

> Bowling Green, OH 43403-0183 Phone: (419) 372-2481

FAX: (419) 372-0304 E-mail: spar@bgnet.bgsu.edu

September 18, 2001

TO:

President Sidney Ribeau

Provost John Folkins, Vice Provosts, Vice Presidents, Deans, Chairs and

The BGSU Academic Community

FROM:

Heinz Bulmahn, Interim Vice Provost for Research

Cynthia Price, Director/Office of Sponsored Programs and Research Staff

LALCE

RE:

Executive Summary 2001 Annual Report

We are very pleased to send you a copy of the Executive Summary of the 2001 Annual Report of Grants and Contracts Activity. This report captures both the external support and the results of our internal seed funding activities. Our faculty members have been very productive during the past year as evidenced by the increase in total external grant and contract dollars. Of the 584 full-time tenured and tenure-track faculty members, 37% submitted external proposals and 29.2% were successful. Given the size of the collective faculty, BGSU has fared as well as many other of the state's universities in increasing involvement in research and sponsored program activities. The following table provides a comparison to 1991 activities both at a neighboring institution and at one of comparable size. BGSU has experienced a growth pattern not unlike either school.

Institution % Increase	Federal	State	Private	Industry	′01 Total	'91 Total
BGSU	\$8.5M	\$2.6M	\$.6M	\$.3M	\$12.0M	Total
60%	\$3.3M	\$2.6M	\$1.6M	,,,,		\$7.5M
UT	40.03.6	0.4.70.4	00.434	62.014	\$18.7M	\$11.5M
62.6%	\$8.9M	\$4.7M	\$2.1M	\$3.0M	\$10.7W	\$11.5101
Miami U. 64.8 %	\$6.6M	\$1.7M	\$1.2M	\$4.2M	\$15.0M	\$9.1M

Given early retirement incentives and state-wide budget cuts, BGSU has had to make strategic hiring decisions, all designed to support and promote both the teaching and research enterprises. Resulting research and sponsored program activity records indicate that the plan is working well: federal awards have increased dramatically and their importance to the future of BGSU's productivity ranking in the state continues to be emphasized at the department, college, Provost and Presidential levels. As an institution, we continue to focus on our strengths and to support and invest in specifically identified, targeted areas of excellence.

We urge you to share this report with faculty members and to continue to encourage their efforts. As promised last year, we were able to showcase selected BGSU programs in a research magazine that we are currently distributing to the broader BGSU community. The university possesses a great deal of talent in a great number of areas. We hope to continue to show those around us what a fine job our faculty members are doing in attracting support for their valuable works.

TABLE OF CONTENTS

Section I:	Overview	
Table 1.	Summary of Sponsored Programs and Research Activity	
	Fiscal Year 2000-2001	
Table 2.	Summary of Sponsored Programs and Research Expenditures	
	Fiscal Year 2000-2001	1
Figure 1.	Percentage of Award Dollars by Source Type	2
Table 3.	Summary of Awards by College: Percent of Total	2
Figure 2.	FY 2001 Award Dollars by Category	3
Figure 3.	10-Year History of BGSU External Grants and Contracts	
	Award Dollars	4
Figure 4.	5-Year History by Funding Type	4
Figure 5.	Total Award Dollars: By Faculty Rank	5
Table 4.	Funding Distribution by Faculty Academic Rank	5
Section II.	5-Year History by College with Department Totals	
Table 5.	5-Year History By College with Department Totals 5-Year History By College with Department Totals	7
Table 5.	5-Year History by College	
Table 0.	5- Teal History by College	10
Section III	: Awards by Unit	
Table 7.	FY 2000-2001 Awarded Funds by Unit	11
Figure 6.	Graph of FY 2000-2001 Awarded Funds by Unit	11
Section IV	: FY 2000-2001 Funding Sources	
	List of Sponsors	12
	•	
Section V:	Awards & Submissions by Academic College	
	Affairs	16
	Sciences	
	Administration	
	g Education	
	and Human Development	
Firelands	*	
	College	
	d Human Services	
	and Learning Resources	
	urts	
	ffairs	
	zy	
WBGU		
200		
Section VI	: Faculty Research Committee Annual Report	29

Section I OVERVIEW

This Executive Summary provides a review of the sponsored program and research activity at Bowling Green State University for Fiscal Year (FY) 2000-2001 extending from July 1, 2000 through June 30, 2001. During FY 2000-2001, 365 proposals were submitted to external sources (4% fewer than FY1999-2000) for a total request of \$27,817,193 (5.75% increase over FY1999-2000). Outlined below (Table 1) are profiles of BGSU's faculty, administrative, and program staff activities resulting in submissions and awards. A total number of 214 (a 6.5% increase) awards was received for a total dollar amount of \$12,022,693. This level of funding reflects all awards reported through the Office of Sponsored Programs and Research.

Table 1

Summary of Sponsored Programs and Research Activity					
Fiscal Year 2000-2001					
Number of Proposals Submitted:	365				
Grants and Contract Dollars Requested:	\$ 29,414,185				
Number of Awards Received:	214				
Grant and Contract Dollars Awarded:	\$ 12,022,683				
Number of Faculty/Administrators/Staff Submitting Proposals:	254				
Number of P.I.s:	200				
Number of CO-Is:	54				
Number of Faculty Submitting Proposals (P.I.s./CO-Is):	215				
Number of Non-Faculty Submitting Proposals:	39				
Number of Faculty/Administrators/Staff Receiving Awards:	184				
Number of P.I.s:	135				
Number of CO-Is:	49				
Number of Faculty Receiving Awards (P.I.s/CO-Is):	171				
Number of Non-Faculty Receiving Awards:	36				
Number of Sponsors Funding Projects:	123				

By contrast, the Grants Accounting Office reports the following expenditures for this same time period (Table 2).

Table 2

Summary of Sponsored Programs and Research Expenditures Fiscal Year 2000-2001

Total Expenditures of Direct Costs	\$ 10,702,572
Total Facilities and Administrative Fees Recovered	\$ 1,070,337
Total Sponsored Research Dollars Expended	\$ 11,772,909

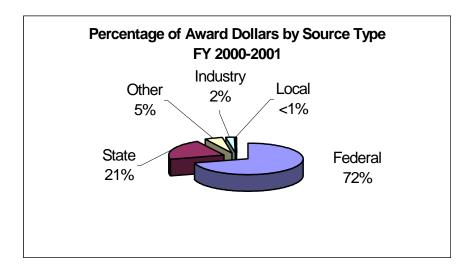
As the university moves forward in the research arena, it becomes increasingly important to view the institution's activities in a more comprehensive manner than strictly by the amount of dollars expended each year on research and sponsored programs. The numbers help us understand the strengths and serve as a measure of BGSU's overall commitment to research, scholarship, and sponsored program efforts.

This report looks at where the grant dollars originate, how they are dispersed among colleges, how they are divided among activity types, and how the annual activity measures historically. It gives a closer look at who conducts the activity as well as how the colleges have fared over time.

Of the \$12,022,683 awarded to BGSU by external agencies in FY 2000-2001, \$8,510,467 (72%) was received from Federal sources, \$2,547,929 (21%) from State sources, \$632,101 (5%) from

Other sources, \$39,559 (>1%) from Local sources, and \$292,627 (2%) from Industry sources. The total number of funding sources increased by 11.8%.

Figure 1



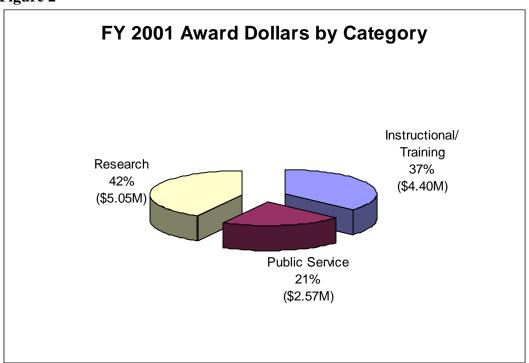
Compared to FY 1999-2000, total award dollars increased by \$416,380 (3.6%). Federal awards increased from \$7.5M in FY 1999-2000 to \$8.5M in FY2000-2001. State sources awarded \$3.0M in FY 1999-2000 as compared to \$2.5M in FY 2000-2001. Awards received from all other sources decreased from \$1.1M in FY 1999-2000 to \$964,287 in FY 2000-2001.

The following table illustrates the fluctuations in funding levels for all of the University's colleges during FY 2000-2001 by comparing the percentage of the total dollars awarded to each college to those awarded in FY 1999-2000 (Table 3).

Summary of Awards by C	College:	Perc	ent of Total
College	%Total	99-00	%Total 00-01
Education & Human Dev.	3	1.9%	18.75%
Arts and Sciences	2	7.7%	40.15%
WBGU		9.3%	10.80%
Student Affairs		8.2%	8.32%
Graduate College		6.5%	5.24%
Technology		4.4%	1.99%
Health & Human Services		4.3%	8.00%
Firelands		2.1%	1.14%
Academic Affairs		1.8%	3.92%
Business Administration		1.7%	0.19%
Libraries & Learning Res.		1.2%	0.61%
Continuing Education		0.6%	0.71%
Musical Arts		0.3%	0.18%
Facilities		0%	0.00%
_		100%	100%

Of the funds secured, approximately 42% (\$5M) of the FY2000-2001 dollars were awarded for research activities, the largest single category. This figure is slightly less than last year's 45%. Instruction awards were the second largest category at 36.6% (\$4.4M), an increase over the past 22%, followed by public service activities at 21% (\$2.5M), a slight decrease from last year's 33%. (Figure 2).

Figure 2



Ten Year Award History

The history of awards is better understood by examining crucial aspects that define and affect the funding process, such as: a) the fluctuation of award amounts due to the endings and initiations of multi-year projects, or increases in the numbers of awards but accompanying decreases in federal funding levels (Figure 3) and b) types of funding sources which mimic national funding trends (Figure 4).

Figure 3

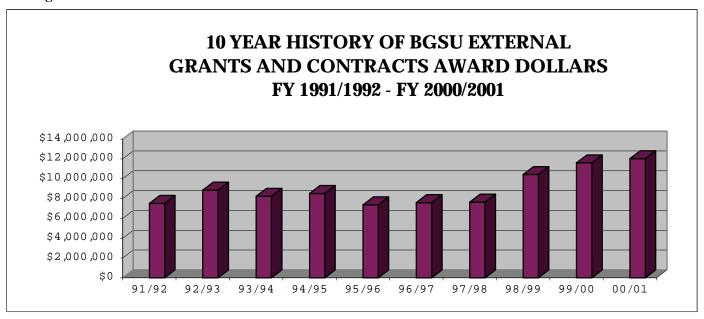
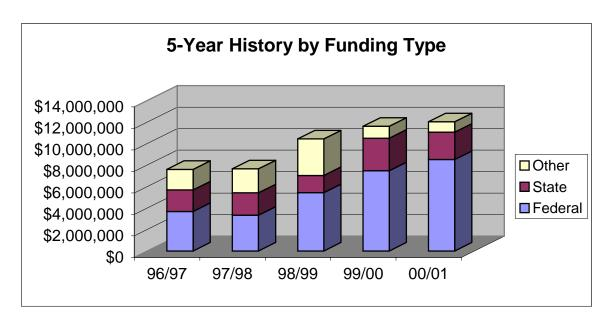


Figure 4



BGSU has succeeded in increasing both federal and state funding in partial fulfillment of the goals set by the Graduate College in 1998. As the University moves forward in growing the research enterprise, it is important to note the progress in particular areas that are key to that growth. Key areas such as the departments within the College of Arts and Sciences show evidence of substantially increased activity. Any substantial increase is the result of increased faculty involvement in research. In FY2000-2001, faculty at the senior level garnered the most support, but not measurably more than faculty at the associate level. The following figure illustrates a breakdown of activity by faculty level.

Figure 5

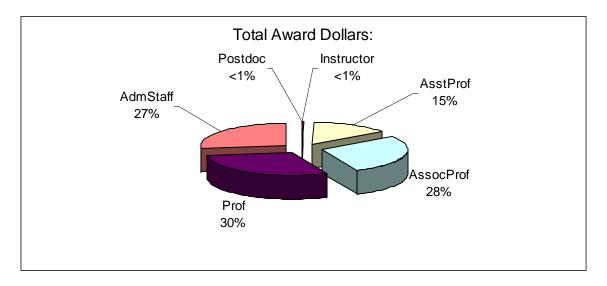


Table 4

			ASSOCIATE		ASSISTANT
	PROFESSORS		PROFESSORS		PROFESSORS
\$44,977	Avg. Award	\$56,918	Avg. Award	\$43,055	Avg. Award
\$3,598,185	Total Awards	\$3,358,191	Total Awards	\$1,808,321	Total Awards:
29.98%	% of BGSU Total	27.98%	% of BGSU Total	15.07%	% of BGSU Total
lar Range	No. of Awards by Doll	r Range	No. of Awards by I	llar Range	No. of Awards by Dol
\$0-\$49,999	62	\$0-\$49,999	42	\$0-\$49,999	30
50,000-\$99,999	9 \$.	0,000-\$99,999	11	50,000-\$99,999	9 \$5
0,000-\$199,999	4 \$10	,000-\$199,999	1 5	0,000-\$199,999	2 \$100
0,000-\$499,999	5 \$20	,000-\$499,999	4 5	0,000-\$499,999	1 \$200
>\$500,000	0	>\$500,000	1	>\$500,000	0
	80		59		42

Funding Distribution by Faculty Academic Rank

An interesting perspective is created in the table above (Table 4). The table illustrates the number of faculty members at the various professional ranks with their involvement in the FY 2000-2001 sponsored program and research award activity.

By comparison, the average award for an Assistant Professor in FY1999-2000 was 12.25% greater than the average FY2000-2001 award, and 4 awards exceeded \$100,000. In that year, 34 of the 51 ranged between \$50,000 and \$100,000. This year, 30 of the 42 awards were \$50,000 and less, and 9 awards ranged between \$50,000 and \$100,000. Three awards exceeded the \$100,000 level. In FY2000-2001, 21.4% fewer proposals were awarded to Assistant Professors than in the previous year.

For Associate Professors, the average award increased by 26.11%, from \$45,133 to \$56,918. Of the 59 awards, 6 exceeded \$100,000. Forty two of the 59 proposals were awarded at \$50,000 or less. Over all, Associate Professors increased the number of smaller grants by 40%, the number of grants funded between \$50,000 and \$100,000 by 37.5%, and awards exceeding \$100,000 by 50%. In FY2000-2001, 40.47% more proposals were awarded to Associate Professors.

Over seventy seven percent (77.5%) of Professors garnering external support were funded at the level of \$50,000 and less, 11.25% were funded at the next higher level, and 11.25% were funded in excess of \$100,000. Compared to the previous year, 62.5% of Professors were funded at the level of \$50,000 and less, with the average award at a slightly higher amount of \$47,967. In FY2000-2001, there was an 11% increase in the overall number of awards to Professors.

Section II

5 YEAR HISTORY BY COLLEGE WITH DEPARTMENT TOTALS

A five (5) year history of individual college and department award totals below (Table 5). This history encompasses FY 1996-1997 through FY 2000-2001 and provides a total of all external awards during that time period. The data does not take into account programs that have been canceled, merged or moved between units.

Table 5

FY 2000-2001 External Grants and Contracts
Award Dollars by College/Department

College/Dept.	1996/97	1997/98	1998/99	1999/2000	2000/2001
Academic Affairs	\$382,731	\$23,831	\$419,524	\$205,936	\$471,123
Ctr. For Innovative & Transformative Educ.				\$188,436	\$260,445
Public Safety	\$0	80	\$398,310	\$0	\$2,377
Women's Center			, , .		\$208,301
Cooperative Education	\$30,323	\$23,831	\$21,214	\$500	,
Academic Enhancement	\$352,408	\$0	\$0	\$0	
Partnerships for Community Action	, , , , ,			\$2,000	
Recycling Center				\$15,000	
College of Arts & Sciences	\$2,904,458	\$2,955,642	\$3,317,715	\$3,211,749	\$4,827,512
American Culture Studies	\$0	\$1,500	\$0	\$0	\$0
Art	\$8,699	\$18,605	\$10,164	\$10,011	\$33,265
Biological Sciences	\$725,761	\$747,472	\$987,256	\$1,166,830	\$1,002,536
Canadian Studies	0725,701	0141,412	0001,200	Q1,100,000	\$8,734
Chapman Learning Community					\$789,636
Chemistry	\$1,020,442	\$945,954	\$609,542	\$679,523	\$952,424
Computer Science	\$0	\$0	\$22,670	\$0	\$11,513
English	\$24,034	\$9,291	\$90,488	\$9,338	\$83,700
Environmental Programs	\$50,168	\$0	\$0 \$0	\$0 \$0	\$0
Geography	\$0	\$0	\$0	\$0 \$0	\$0
Geology	\$0	\$50,000	\$146,300	\$170,790	\$262,100
GREAL	\$7,500	\$10,930	\$7,500	\$27,120	\$16,613
History	\$128,737	\$76,917	\$124,315	\$2,827	\$79,438
Interpersonal & Public Communication	\$0	\$2,000	\$0	\$10,000	\$10,000
Journalism	\$0	\$25,000	\$25,000	\$101,292	\$25,000
Mathematics and Statistics	\$0	\$166,662	\$112,161	\$66,200	\$123,424
Philosophy	\$9,500	\$0	\$0	\$0	\$7,261
Physics & Astronomy	\$141,782	\$348,711	\$249,056	\$100,142	\$87,887
Political Science	\$111,770	\$81,000	\$30,195	\$4,293	\$50,829
Pop Culture	\$0	\$14,410	\$0	\$5,000	\$3,185
Psychology	\$620,692	\$358,233	\$827,912	\$490,686	\$607,251
Sociology	\$55,373	\$88,957	\$75,156	\$363,197	\$661,850
Telecommunications	\$0	\$0	\$0	\$0	\$10,866
Theatre	\$0	\$0	\$0	\$4,500	\$0
Women's Studies	\$0	\$10,000	\$0	\$0	\$0

College/Dept.	1996/97	1997/98	1998/99	1999/2000	2000/2001
College of Business Administration	\$507,538	\$667,202	\$1,606,171	\$191,845	\$22,401
College Office	\$0	\$0	\$0	\$0	\$0
Accounting & MIS	\$0	\$0	\$0	\$0	\$0
Applied Statistics & Operations Research	\$17,962	\$0	\$0	\$0	\$0
Business Education	\$484,576	\$631,202	\$1,505,991	\$0	\$0
Economics	\$0	\$16,000	\$8,942	\$19,845	\$22,401
Graduate Studies in Business	\$5,000	\$10,000	\$5,000	\$0	\$0
Legal Studies & International Business	\$0 \$0	\$0	\$86,238	\$167,000	\$0
Management Marketing	\$0 \$0	\$5,000 \$5,000	\$0 \$0	\$5,000 \$0	\$0 \$0
Continuing Education, International, & Summer Programs	\$29,986	\$22,934	\$81,558	\$68,419	\$85,538
College of Health & Human Services	\$110,432	\$61,790	\$510,533	\$495,650	\$961,884
Communication Disorders	\$0	\$0	\$390,004	\$301,171	\$370,025
Health & Human Services	\$59,986	\$36,290	\$40,090	\$36,290	\$211,065
Criminal Justice	\$0	\$0	\$0	\$59,479	\$55,000
Environmental Health	\$0	\$0	\$0	\$55,310	\$286,915
Gerontology	\$50,446	\$25,500	\$80,439	\$43,400	\$2,700
Medical Technology	\$0	\$0	\$0	\$0	\$0
Social Work					\$36,179
College of Musical Arts	\$5,692	\$10,042	\$18,016	\$32,808	\$21,956
College of Musical Arts	\$0	\$0	\$0	\$9,546	\$0
Music Education					\$21,956
Music Composition/History	\$0	\$913	\$8,584	\$23,262	\$0
Music Performance Studies	\$5,692	\$9,129	\$9,432	\$0	\$0
College of Educ. & Human Development	\$647,137	\$1,232,259	\$1,780,668	\$3,709,769	\$2,254,418
Educ. Administration & Supervision	\$5,814	\$11,062	\$11,062	\$0	\$0
Educ. Curriculum & Instruction	\$154,919	\$289,180	\$928,713	\$0	\$0
Educ. Foundations & Inquiry	\$45,500	\$27,606	\$35,000	\$588,399	\$539,272
Educ. & Human Development, College Office	\$0	\$0	\$0	\$65,000	\$0
Division of Intervention Services	\$286,044	\$674,870	\$712,473	\$1,051,798	\$648,273
Division of Teaching & Learning Family & Consumer Sciences	\$0	\$45,000	\$0	\$1,528,141 \$370,476	\$555,143 \$395,265
Higher Educ. & Student Affairs	\$32,346	\$73,752	\$13,735	\$3,000	\$595,205
Human Movement, Sports & Leisure Studies	\$122,514	\$110,789	\$79,685	\$25,838	\$00 \$0
Division of Kinesiology	V122,011	\$110,700	Ų. 0,000	\$4,508	\$72,625
Division of Sports Mgmt. & Recreational Tourism	1			\$72,609	\$43,340
Facility Services	\$0	\$7,750	\$0	\$0	\$0
Physical Plant	\$0	\$0	\$0	\$0	\$0
Recycling Center	\$0	\$7,750	\$0	\$0	\$0
Financial Affairs	\$0	\$0	\$4,900	\$0	\$0
Risk Management	\$0	\$0	\$4,900	\$0	\$0

College/Dept.	1996/97	1997/98	1998/99	1999/2000	2000/2001
Firelands College	\$423,601	\$527,976	\$238,577	\$241,794	\$137,233
Graduate College	\$162,279	\$84,142	\$39,475	\$752,800	\$630,528
Graduate College	\$27,800	\$15,375	\$7,800	\$651,476	\$265,544
Philosophy Documentation Center	\$0	\$0	\$0	\$0	\$0
Office of Sponsored Programs & Research	\$117,019	\$49,767	\$31,675	\$0	\$0
Social Philosophy & Policy Center	\$17,460	\$19,000	\$0	\$16,050	\$38,650
Center for Policy Analysis & Public Service	\$0	\$0	\$0	\$85,274	\$326,334
Libraries & Learning Resources	\$0	\$86,865	\$24,850	\$144,261	\$72,822
Historical Collections of the Great Lakes	\$0	\$0	\$24,850	\$10,587	\$18,822
Instructional Media Services	\$0	\$0	\$0	\$0	\$0
Libraries & Learning Resources, Deans Office	\$0	\$86,865	\$0	\$133,674	\$54,000
President's Office	\$0	\$0	80	\$0	\$0
Athletics	\$0	\$0	\$0	\$0	\$0
Student Affairs	\$492,562	\$875,151	\$920,524	\$953,254	\$999,751
College Access Programs	\$490,062	\$509,664	\$540,438	\$556,110	\$595,256
Center for Wellness and Prevention	\$2,500	\$0	\$0	\$0	\$0
Counseling Center	42,000	Ų ū	40	\$855	\$1,300
Center for Multicultural & Academic Initiatives	\$0	\$365,487	\$380,086	\$396,289	\$403,195
Student Affairs	\$0	\$0	\$0	\$0	\$0
College of Technology	\$303,863	\$228,023	\$285,007	\$51 4,889	\$239,320
College Office	\$0	\$0	\$0	\$0	\$0
Tech - Coop Ed	\$249,743	\$170,123	\$268,907	\$449,986	\$200,000
Technology Systems	\$19,680	\$57,900	\$16,100	\$46,280	\$39,320
Visual Communications & Tech. Ed.	\$34,440	\$0	\$0	\$18,623	\$0
WBGU-TV	\$1,626,453	\$862,696	\$1,182,913	\$1,083,127	\$1,298,197
Total for All Colleges	\$7,596,732	\$7,646,303	\$10,430,431	\$11,606,301	\$12,022,683

5 YEAR HISTORY BY COLLEGE

Table 6.

College Office	1996/97	1997/98	1998/99	1999/2000	2000/2001
Conege Office	1990/97	1997/90	1330/33	1333/2000	2000/2001
Academic Affairs	\$382,731	\$23,831	\$419,524	\$205,936	\$471,123
College of Arts & Sciences	\$2,904,458	\$2,955,642	\$3,317,715	\$3,211,749	\$4,827,512
College of Business Administration	\$507,538	\$667,202	\$1,606,171	\$191,845	\$22,401
Continuing Education, International, & Summer Programs	\$29,986	\$22,934	\$81,558	\$68,419	\$85,538
College of Health & Human Services	\$110,432	\$61,790	\$510,533	\$495,650	\$961,884
College of Musical Arts	\$5,692	\$10,042	\$18,016	\$32,808	\$21,956
College of Educ. & Human Development	\$647,137	\$1,232,259	\$1,780,668	\$3,709,769	\$2,254,418
Facility Services	\$0	\$7,750	\$0	\$0	\$0
Financial Affairs	\$0	\$0	\$4,900	\$0	\$0
Firelands College	\$423,601	\$527,976	\$238,577	\$241,794	\$137,233
Graduate College	\$162,279	\$84,142	\$39,475	\$752,800	\$630,528
Libraries & Learning Resources	\$0	\$86,865	\$24,850	\$144,261	\$72,822
Student Affairs	\$492,562	\$875,151	\$920,524	\$953,254	\$999,751
College of Technology	\$303,863	\$228,023	\$285,007	\$514,889	\$239,320
WBGU-TV	\$1,626,453	\$862,696	\$1,182,913	\$1,083,127	\$1,298,197
TOTAL	\$7,596,732	\$7,646,303	\$10,430,431	\$11,606,301	\$12,022,683

Section III AWARDS BY UNIT

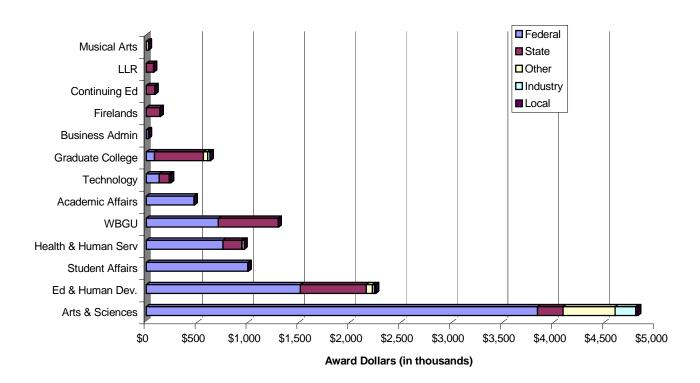
An analysis of FY 2000-2001 funds by unit appears in this section. Listed by unit in order of ascending federal dollar amounts, the information analyzes the funds awarded to each unit by federal, state and other sources in both tabular (Table 7) and graphical forms (Figure 6).

Table 7

FY 2000-2001 Awarded Funds by Unit						
College Office	Federal	State	Other	Industry	Local	Totals
Musical Arts	\$0	\$0	\$21,956	\$0	\$0	\$21,956
Libraries & Learning Resources	\$0	\$70,822	\$0	\$2,000	\$0	\$72,822
Continuing Ed	\$0	\$85,538	\$0	\$0	\$0	\$85,538
Firelands	\$0	\$133,233	\$4,000	\$0	\$0	\$137,233
Business Admin	\$22,401	\$0	\$0	\$0	\$0	\$22,401
Graduate College	\$81,000	\$479,714	\$40,880	\$24,989	\$3,945	\$630,528
Technology	\$125,000	\$100,000	\$0	\$14,320	\$0	\$239,320
Academic Affairs	\$468,746	\$2,377	\$0	\$0	\$0	\$471,123
WBGU	\$707,573	\$590,624	\$0	\$0	\$0	\$1,298,197
Health & Human Services	\$752,894	\$186,290	\$2,700	\$20,000	\$0	\$961,884
Student Affairs	\$998,451	\$1,300	\$0	\$0	\$0	\$999,751
Ed & Human Dev.	\$1,512,813	\$646,420	\$61,921	\$19,586	\$13,678	\$2,254,418
Arts & Sciences	\$3,841,589	\$249,381	\$512,152	\$202,454	\$21,936	\$4,827,512

Figure 6





Section VI

The following is a list of FY 2001 external funds received from various sources. This list is arranged in descending order of awarded dollar amounts and includes the number of awards from each agency, as well as the average award amount.

Table 8

Number of Awards	Agency	Total Award Funds	Avg. Award Amount
7	US Department of Education	\$2,664,989	\$380,713
14	National Institutes of Health	\$1,851,763	\$132,269
22	National Science Foundation	\$990,906	\$45,041
2	Corporation for Public Broadcasting	\$707,573	\$353,787
9	Ohio Board of Regents	\$636,486	\$70,721
2	Ohio Educational Telecommunications Network Commission	\$548,958	\$274,479
1	University of Toledo	\$296,616	\$296,616
2	Western Michigan University	\$296,445	\$148,223
1	US Department of Health & Human Services	\$248,318	\$248,318
3	Ohio Department of Health	\$245,490	\$81,830
5	Ohio Department of Education	\$239,068	\$47,814
1	US Department of Justice	\$208,301	\$208,301
2	OSI-Discovery	\$180,000	\$90,000
5	OSU Research Foundation	\$140,593	\$28,119
1	University of Oklahoma	\$136,259	\$136,259
2	US Department of Defense	\$136,200	\$68,100
2	Medical College of Ohio	\$101,300	\$50,650
1	United Soybean Board	\$100,000	\$100,000
1	NASA	\$100,000	\$100,000
1	US Environmental Projection Agency	\$92,194	\$92,194
2	Ohio Department of Mental Health	\$87,226	\$43,613
1	US Department of Commerce	\$81,000	\$81,000
1	Schedel Foundation	\$79,560	\$79,560
1	Templeton Foundation	\$70,000	\$70,000
1	Sandusky County Department of Jobs and Family Services	\$64,500	\$64,500
1	Toledo Chamber of Commerce	\$63,500	\$63,500
4	American Councils for International Education	\$63,338	\$15,835
3	American Chemical Society-Petroleum Research Fund	\$61,750	\$20,583
1	University of California, Irvine	\$60,213	\$60,213
1	Air War College	\$55,119	\$55,119
1	National Institute of Justice	\$55,000	\$55,000
1	Ohio Department of Development	\$52,000	\$52,000
2	University of Michigan	\$50,714	\$25,357
2	Case Western Reserve University	\$49,557	\$24,779
1	Ohio Department of Public Safety	\$46,947	\$46,947
3	Council for the International Exchange of Scholars	\$45,666	\$15,222
1	US Department of Agriculture	\$45,000	\$45,000
1	Roswell Park Center Institute	\$43,431	\$43,431
1	Ohio Educational Television Stations	\$41,666	\$41,666
1	H. B. Earhart Foundation	\$38,650	\$38,650
2	Boeing Company	\$35,223	\$17,612
1	Ohio University	\$35,139	\$35,139
6	Ohio Arts Council	\$33,365	\$5,561
3	Behavioral Connections, Inc	\$33,013	\$11,004
2	Northeast School Improvement Office	\$32,000	\$16,000
		, ,,,,,,	• • • •

Number of Awards	Agency	Total Award Funds	Avg. Award Amount	
1	Chiang Ching-Kuo Foundation for International Scholarly Exchange	\$30,000	\$30,000	
1	Northwestern University	\$29,982	\$29,982	
1	American Heart Association	\$29,307	\$29,307	
1	Northwest Ohio Educational Service Center	\$28,336	\$28,336	
2	OSU	\$26,000	\$13,000	
1	Procter and Gamble	\$25,550	\$25,550	
1	National Institutes of Standards and Technology	\$25,000	\$25,000	
1	Ohio Department of Alcohol and Drug Addiction Services	\$25,000	\$25,000	
1	Put-In-Bay Property Owners Association	\$24,989	\$24,989	
1	National Security Agency	\$24,828	\$24,828	
2	Ohio Northern University	\$23,754	\$11,877	
1	National Society of Black Engineers	\$21,450	\$21,450	
1	Samaritan Counseling Center	\$20,500	\$20,500	
1	Association for Public Policy Analysis and Management	\$20,000	\$20,000	
1	National Association of Local Boards of Health	\$20,000	\$20,000	
1	Neighborhood Properties, Inc.	\$20,000		
1	Ohio Department of Natural Resources	\$18,822	\$20,000	
			\$18,822	
1	Lucas Metropolitan Housing Authority	\$18,000	\$18,000	
2	International Research Exchange Board (IREX)	\$16,784	\$8,392	
1	Milbank Memorial Foundation	\$15,519	\$15,519	
1	Ohio Collaborative for the Humanities	\$14,960	\$14,960	
3	Canadian Embassy	\$14,734	\$4,911	
1	Bluffton College	\$14,526	\$14,526	
1	Spencer Foundation	\$14,200	\$14,200	
1	Wood County Board of Mental Retardation and Development Disabilities	\$12,963	\$12,963	
2	School of Hope and Sandco	\$12,275	\$6,138	
1	Fraternal Order of Eagles	\$10,000	\$10,000	
1	Bryan Medical Group	\$10,000	\$10,000	
1	American Association of Airport Executives	\$9,520	\$9,520	
1	Bittersweet Farms	\$9,278	\$9,278	
1	Wood County MRDD	\$9,278	\$9,278	
1	Owens Community College	\$9,278	\$9,278	
1	Children's Resource Center	\$9,004	\$9,004	
1	Village of Ottawa	\$8,973	\$8,973	
1	WSOS Community Action Commission, Inc.	\$8,973	\$8,973	
1	Max Kade Foundation	\$8,000	\$8,000	
1	University of Cincinnati	\$7,000	\$7,000	
1	Community Hospital of Williams County	\$6,658	\$6,658	
1	Central Michigan University	\$6,261	\$6,261	
1	Columbia University	\$6,197	\$6,197	
1	Central Catholic High School	\$6,189	\$6,189	
	River Centre Clinic			
1		\$6,000	\$6,000	
1	Collaborative Language and Literacy Instruction Demonstration Project	\$6,000	\$6,000	
1	Napoleon Area School District	\$6,000	\$6,000	
1	Humane Society of the United States	\$5,960	\$5,960	
1	Natural Areas Stewardship, Inc.	\$5,358	\$5,358	
1	Toledo Welltrack	\$5,060	\$5,060	
2	Cincinnati Lunken Municipal Airport	\$4,800	\$2,400	
1	Trinity United Methodist Church	\$4,791	\$4,791	
1	Oak Harbor High School	\$4,639	\$4,639	
1	Ohio Civil Rights Commission	\$4,480	\$4,480	
1	Lucas County Children Services	\$4,400	\$4,400	

Number of Awards	Agency	Total Award Funds	Avg. Award Amount
1	BG City School District	\$4,330	\$4,330
2	Reveille, LTD	\$4,330	\$2,165
1	Ohio Council on Economic Education	\$4,000	\$4,000
1	The Montessori School of BG, Inc.	\$3,248	\$3,248
1	Society for Commercial Archeology	\$3,185	\$3,185
1	Brush Wellman	\$2,828	\$2,828
1	Area Office on Aging of NWOhio, Inc.	\$2,700	\$2,700
1	Family Resource Center	\$2,540	\$2,540
1	Office of Criminal Justice Services	\$2,377	\$2,377
1	Wright State University	\$2,275	\$2,275
1	Miami University	\$2,230	\$2,230
1	National Family Opinion	\$2,000	\$2,000
1	International Tennis Federation	\$2,000	\$2,000
1	American Psychological Association	\$2,000	\$2,000
1	Wood County Dept. of Jobs & Family Services	\$1,157	\$1,157
1	Ohio Humanities Council	\$1,000	\$1,000
1	Wood County	\$996	\$996
1	International Arthur Schnitzler Research Association	\$895	\$895
1	US Geological Survey	\$875	\$875
1	City of Bowling Green	\$792	\$792
1	Austrian Cultural Institute New York	\$700	\$700
1	Association for Student Judicial Affairs	\$500	\$500
1	City of Van Wert, Ohio	\$500	\$500
1	Village of Plymouth	\$500	\$500
1	Catholic Charities in Toledo	\$113	\$113
1	National Association of Broadcasters	\$0	\$0
214		\$12,022,683	\$56,181

Observations:

- 1. The U.S. Department of Education continues to provide the greatest source of federal funds to the institution, 26.5% of the total dollars and 6% of the total number of awards. The combined total of all other federal agency awards accounts for the remaining 50.5% of the total dollars.
- 2. A review of the range of award amounts indicates that the average amount of an award is approximately \$50,000. However, 69.6% of all grants or 149 projects were awarded at \$50,000 and less. 19.6% of all grants or 42 projects were awarded at a level between \$50,000 and \$100,000. 10.7% of all grants or 23 projects were funded in excess of \$100,000.
- 3. There are numerous relationships with local and regional organizations, and many of these involve graduate internships/assistantships or practical experiences for our students. Approximately 13% of the awards (27) were specifically provided to support graduate internship experiences.

Section V Awards & Submissions by Academic College

The following section provides summary information regarding the number of awards and submissions, as well as awarded dollars, for each academic college. Please note that the scales used in each graph are different by college. Due to the wide range of numbers and dollars, it was difficult to represent the colleges on equal scales.

The College of Arts and Sciences and the College of Education continue to be the leaders in both research and sponsored program activity. The teaching mission of the institution is well represented by the number of training and research grants that have both graduate and undergraduate student training as a focus. This success is one measure of university excellence.

The physical and life sciences have contributed greatly to the growth of the institution's research base over time. With the recent establishment of specific research centers of excellence and their ability to secure federal funding, this steady growth could increase over the next few years to a level that reflects regional and state excellence.

These graphs represent figures for the last ten fiscal years.

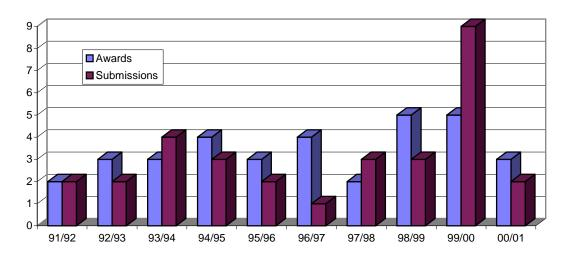
Academic Affairs

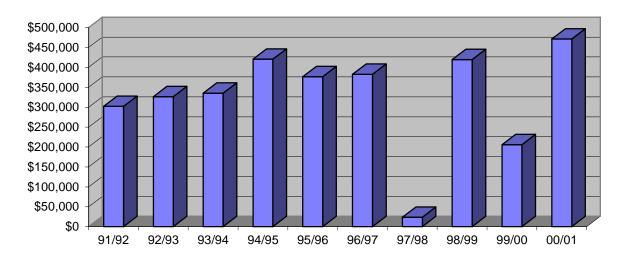
Fiscal Year 2000-2001

SUBMISSIONS: 2 AWARDS: 3 AWARD DOLLARS: \$471,759

Academic Affairs saw nearly \$500,000 in sponsored program activity during FY 2000-2001. There were 2 submissions and 3 awards. A majority of the support dollars continue to come from the United States Department of Education. Efforts in the area of an innovative and transformational education have received particular attention. BGSU now participates in a GEAR-UP program.

Awards & Submissions



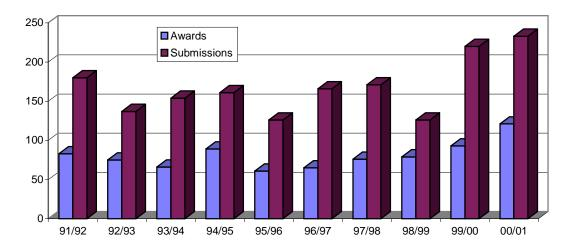


Arts and Sciences

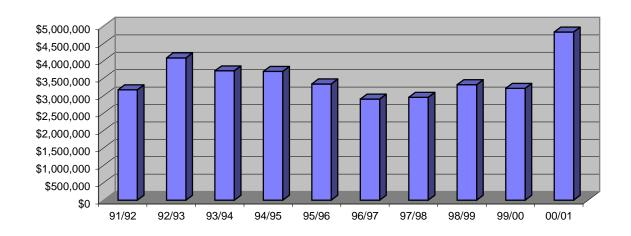
Fiscal Year 2000-2001

SUBMISSIONS: 233 AWARDS: 121 AWARD DOLLARS: \$4,827,512

The number of submissions by the College of Arts & Sciences increased by 6% while awards increased by 30%. This dollar level has remained relatively consistent over the past ten years, but increased by 50% during this year. Respectively, Biological Sciences, Psychology, and Chemistry continue to be the dominant contributors to the college's external funding. The college focus for the future included partnering with other colleges to effect inter-disciplinary collaborations to leverage additional federal funding. The Chapman Learning Center was successful in establishing a large interdisciplinary effort funded by the Department of Education for \$789,636.



Ten Year History - Award Dollars



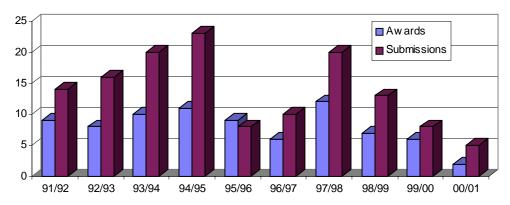
Business Administration

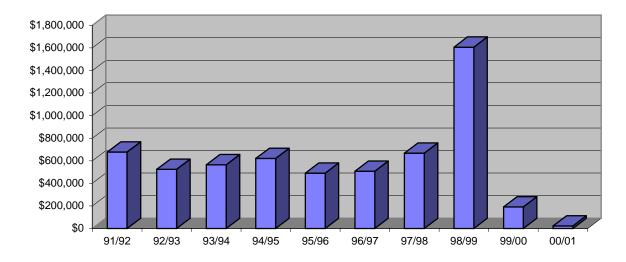
Fiscal Year 2000-2001

SUBMISSIONS: 5 AWARDS: 2 AWARD DOLLARS: \$22,401

Submissions remained on a steady decline during FY 2000-2001. Award dollars showing a sharp decrease from FY 1998-1999 to FY1999-2000 were due to the move of the Business Education Department along with a large grant from the United States Department of Education to the College of Education and Human Services. The funding level for FY2000-2001 represents activities tracked through the Sponsored Programs and Research Office.

Awards & Submissions





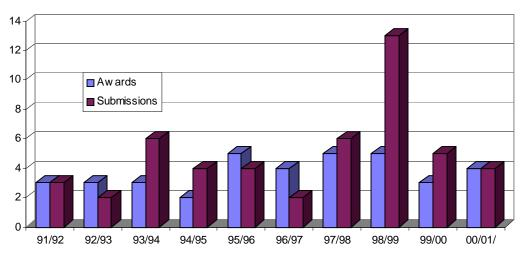
Continuing Education

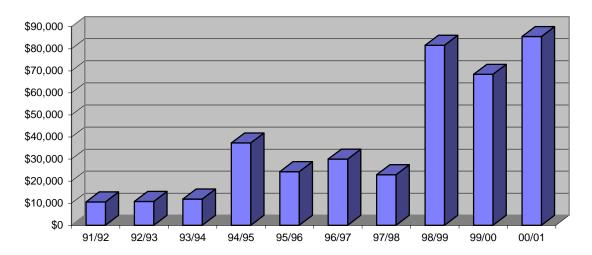
Fiscal Year 2000-2001

SUBMISSIONS: 4 AWARDS: 4 AWARD DOLLARS: \$85,538

Continuing Education maintained the same submission level as the last fiscal year, but slightly increased the number of awards in FY 2000-2001. The higher level of funding is maintained by receipt of an award from the Toledo Chamber of Commerce.

Awards & Submissions





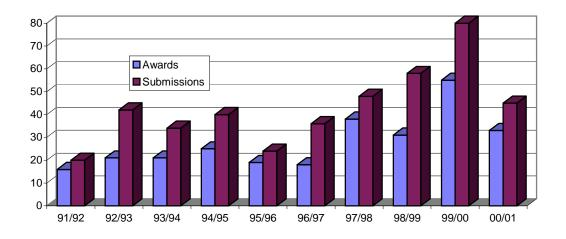
Education and Human Development

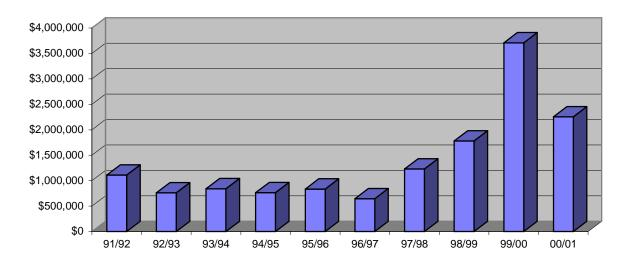
Fiscal Year 2000-2001

SUBMISSIONS: 45 AWARDS: 33 AWARD DOLLARS: \$2,254,418

The past three years has seen an overall increase in awards, submissions and award dollars within the College of Education and Human Development. The number of awards increased in FY 1999-2000 by 77%, while submissions increased by 36%. The award dollars also increased in FY 1999-2000 due to the addition of the Department of Business Education to the Division of Teaching and Learning. High levels of funding for the College have been obtained notably through the Division of Intervention Services (DIS), Division of Teaching and Learning (EDTL), Educational Foundations and Inquiry (EDFI) and the School of Family and Consumer Sciences (FCS).

Awards & Submissions





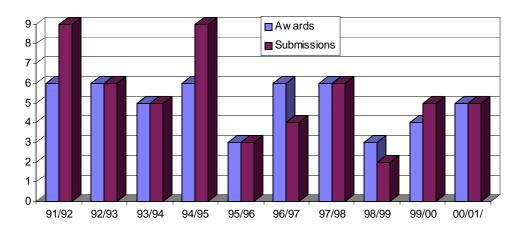
Firelands

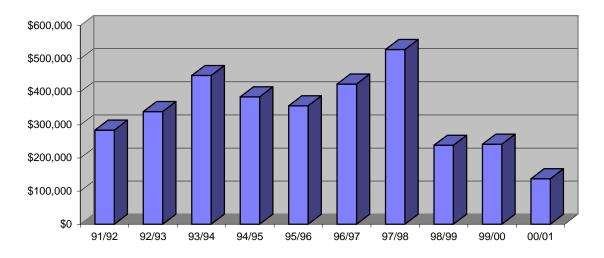
Fiscal Year 2000-2001

SUBMISSIONS: 5 AWARDS: 5 AWARD DOLLARS: \$137,223

Both the numbers of submissions and awards stayed constant for the Firelands College during the past fiscal year. Total project support decreased by 43.25%. The majority of the award dollars for FY 2000-2001 continue to provide for workforce development and an award from OBOR continues delivery of a non-credit training program.

Awards & Submissions





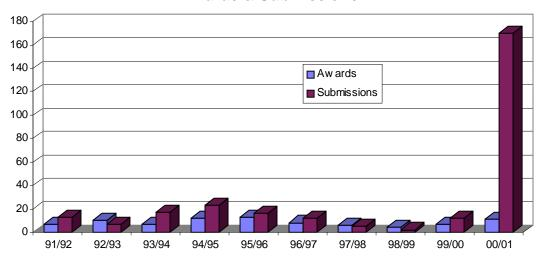
Graduate College

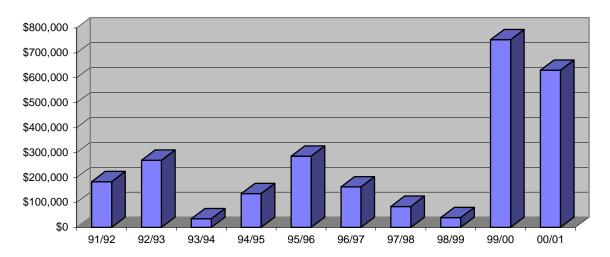
Fiscal Year 2000-2001

SUBMISSIONS: 17 AWARDS: 11 AWARD DOLLARS: \$630,528

Awards and submissions have increased significantly in the Graduate College over the last year. The Graduate College has oversight of several new research Centers of Excellence that are responsible for most of the submission activity. The influx of Research Challenge Program dollars to the Graduate College accounts for \$263,314 or 42% of the award funding while awards to the Center for Policy Analysis and Public Service account for 52% or \$326,334.

Awards & Submissions





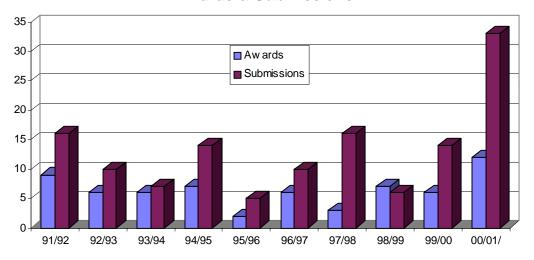
Health and Human Services

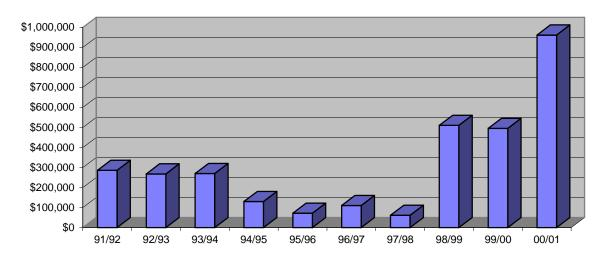
Fiscal Year 2000-2001

SUBMISSIONS: 23 AWARDS: 12 AWARD DOLLARS: \$961,884

The number of submissions more than doubled in FY 1999-2000 and again in FY2000-2001. The amount awarded increased by 48%. The college maintains two large grants from the National Institute of Health that account for 66% of the funding. Funding has also been received from the Ohio Department of Health, the Office of Criminal Justice Services, and the Ohio EPA.

Awards & Submissions



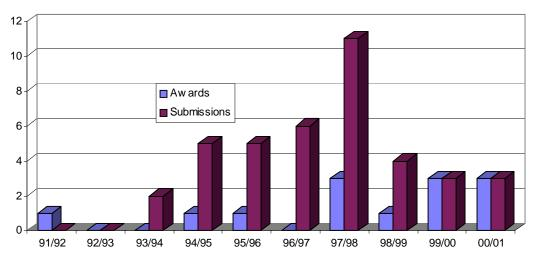


Libraries and Learning Resources

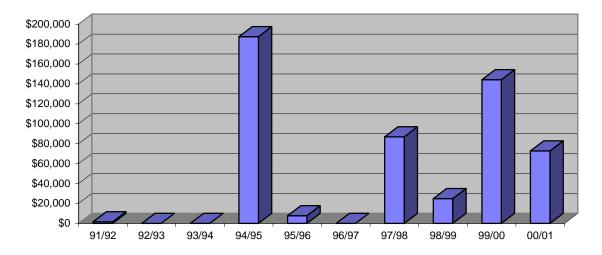
Fiscal Year 2000-2001

SUBMISSIONS: 3 AWARDS: 3 AWARD DOLLARS: \$72,822

The Libraries and Learning Resources received a grant from the Ohio Department of Development for maintaining the Ohio Government Contract Assistance Center at BGSU. A study of the Ports and People of Lake Erie, 1880-1990, was funded by the Ohio Department of Natural Resources.



Ten Year History - Award Dollars



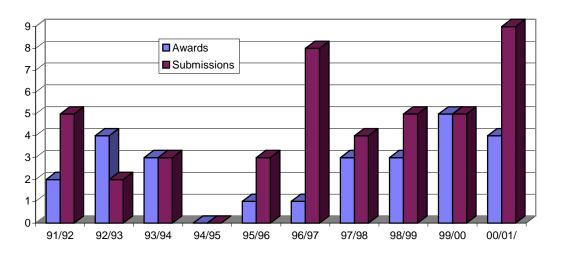
Musical Arts

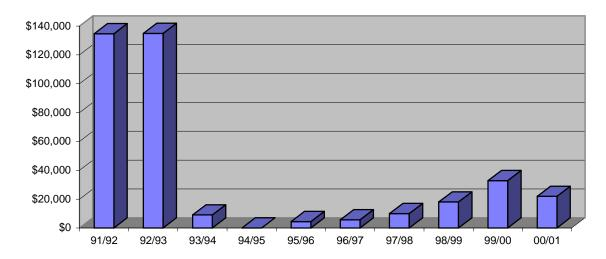
Fiscal Year 2000-2001

SUBMISSIONS: 9 AWARDS: 4 AWARD DOLLARS: \$21,956

The number of submissions for the College of Musical Arts continues to garner support for graduate student internships in local schools and organizations.

Awards & Submissions



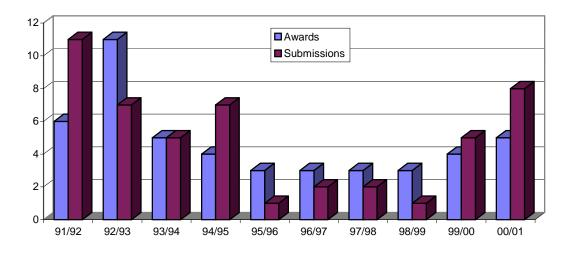


Student Affairs

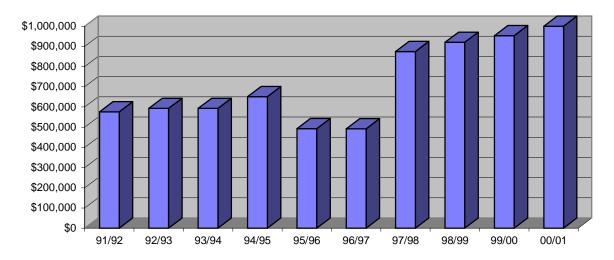
Fiscal Year 2000-2001

SUBMISSIONS: 5 AWARDS: 8 AWARD DOLLARS: \$999,751

In the past two fiscal years, the Office of Student Affairs has experienced its highest level of funding. Support for the Talent Search, Upward Bound and Student Support Services Program has been consistently awarded from the US Department of Education.



Ten Year History - Award Dollars

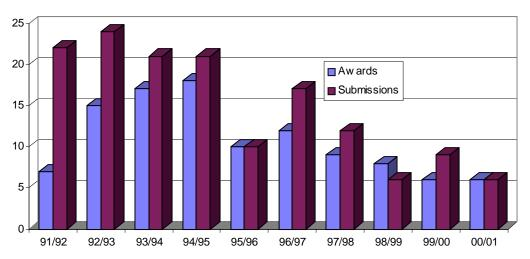


Technology

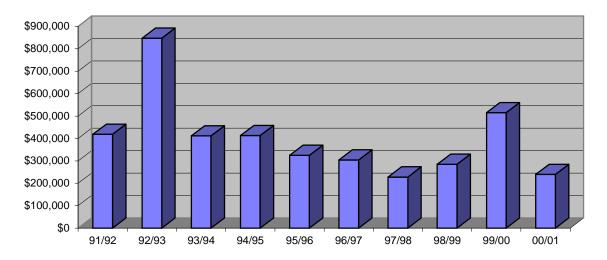
Fiscal Year 2000-2001

SUBMISSIONS: 6 AWARDS: 6 AWARD DOLLARS: \$239,320

The College of Technology research and sponsored program activity remained steady state for FY2000-2001. The dollar-level for awards decreased by 54% over last fiscal year with the winding down of a long-standing NASA project supporting the development of the dynamic electric motor load simulator.



Ten Year History - Award Dollars

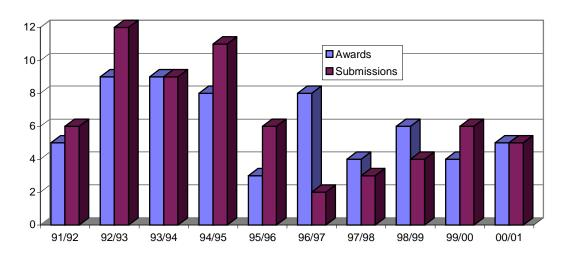


WBGU

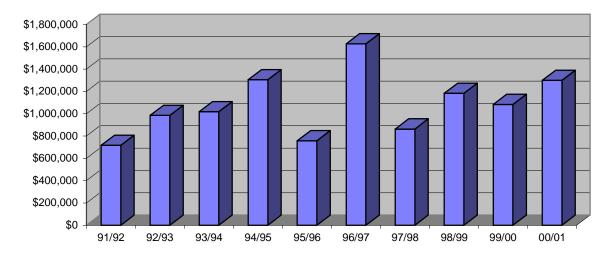
Fiscal Year 2000-2001

SUBMISSIONS: 5 AWARDS: 5 AWARD DOLLARS: \$1,298,197

Grants from the Corporation for Public Broadcasting and the Ohio Educational Telecommunications Network continue to fund WBGU activities.



Ten Year History - Award Dollars





Office of Sponsored Programs and Research 106 University Hall

Bowling Green, OH 43403-0183 Phone: (419) 372-2481

FAX: (419) 372-0304 E-mail: spar@bgnet.bgsu.edu

FACULTY RESEARCH COMMITTEE ANNUAL REPORT: FY 2000-01

TO: Office of the President

Office of the Provost

Office of the Vice Provost for Research

All Academic Deans

Faculty Senate

FROM: Cynthia Price, Ph.D., Faculty Research Committee Executive Secretary

Director, Office of Sponsored Programs and Research

1. 2000-01 Committee Members:

Elizabeth Wood, Chair - term completed

Dawn Hentges (FS appointment) - Chair-elect for FY2001-02

Edward Duling, (FS appointment) - continuing member

Linda Petrosino (on leave) replaced by Ronald Scherer (FS appointment) – continuing member

Raj Padmaraj (FS appointment) – term completed

Sri Kolla (on leave) replaced by Kathy Hoff (FS appointment) – continuing member

K.V. Rao (partial leave) replaced by Wendy Manning (FS appointment)-term completed

Angela Nelson (on leave) replaced by Sue Carter (FS appointment) -continuing member

Michael Ogawa (Provost appointment)

Michael McKay (probationary faculty appointment) – term completed

Ex-Officio Members:

Heinz Bulmahn (Graduate College)

Cynthia Price (Sponsored Programs and Research Office)

Kris Curlis, Secretary of the Sponsored Programs and Research Office assisted the FRC by providing administrative support for all activities including managing the FRC award processes.

Tom Kornacki provided support for FRC programs including guideline revisions and oversight of award mechanisms.

2. 2001-02 New Committee Members elected by the Faculty Senate:

Wendy Manning (A&S Social Sciences)

Neil Browne (Business Administration)

Linda Brown (Instructional Support)

3. Program Activities:

a. Travel Grants

111	Submissions	Total Request:	\$44,000
97	Awards	Total Amt. Awarded:	\$38,800

The FRC Travel Grant program guidelines were revised this year in order to strengthen the program and to provide a better mechanism for measuring accountability. Awardees were asked to submit an impact report within two months of their travel to a conference to present research results. The FRC received 111 travel grant applications for a total of \$44,000. Ninety-seven were funded at \$400 each for a total of \$38,800. Fourteen applications were denied because of late applications, ineligibility of the applicant, and requests to support travel for purposes other than to present research results. Distribution is as follows: Arts and Sciences 52 (54%); Business 8 (8%); Education 14 (14.4%); HHS 13 (13.4%); Musical Arts 7 (7.2%); and Technology 3 (3%).

b. Research Incentive Grants (RIG)

13	Submissions	Total Requested	\$87,000
8	Awards	Total Amt. Awarded	\$53,500

The FRC conducted one round of competition during this year implementing new guidelines. Given the rate of non-compliance with the terms of the previous RIG program, the committee decided to change its funding approach. Instead of providing a grant to write a grant, the new RIG guidelines were designed to reward and encourage continuing efforts of faculty members who have submitted or were planning to submit proposals to external agencies during AY2000-2001. The RIG proposal would carve out a piece of the research to be undertaken before the external grant was obtained. Awardees would find themselves in good positions to re-submit any unsuccessful proposal for the next round. RIG applications that documented a meaningful role for undergraduate researchers were considered for an additional \$1,500. Distribution is as follows: Arts and Sciences 7; Business 1; HHS 1.

c. Scholars Assistance Program

12	Submissions	Total Requested	\$39,313
11	Awarded	Total Amount Awarded	\$29,987

In February, 2001, the FRC announced its newest program, the Scholars Assistance Program, designed to address limited needs of faculty involved in enhancing their research agendas. The program offered support for Bridge Funding, Travel to Discuss Proposals, Small Equipment Repair and Replacement, Innovative Pilot Programs, and Unanticipated Expenses. Five proposals were received for Bridge Funding, one for equipment repair, and five for unanticipated expenses. Distribution is as follows: Arts and Sciences 10; Music 1.

Total FRC Funds expended: \$122,287

FACULTY RESEARCH COMMITTEE TRAVEL GRANT PROGRAM CUMULATIVE ACTIVITY REPORT

COLLEGE/DEPARTMENT			AR/ MT.		AR/ AMT.		AR/ AMT.		AR/ AMT.	TO1	ΓAL LL/DEPT		
	% College	199	97-98	19	98-99	199	99-00	20	00-01			% of FY01	% of 4 Year
College of Arts and Sciences	Total FY01											Funds	Total
Art	0.00%			\$	400	\$	800			\$	1,200		
Biology	3.85%	\$	2,000	\$	2,800	\$	2,400	\$	800	\$	8,000		
Chemistry	1.92%	\$	1,600	\$	1,200	\$	800	\$	400	\$	4,000		
Computer Science	1.92%			\$	400	\$	400	\$	400	\$	1,200		
English	0.00%	\$	2,400	\$	1,200	\$	2,400			\$	6,000		
Ethnic Studies	1.92%	\$	800	\$	400	\$	1,200	\$	400	\$	2,800		
Geography	7.69%	\$	1,200	\$	1,600	\$	1,600	\$	1,600	\$	6,000		
Geology	7.69%	\$	800	\$	800	\$	1,200	\$	1,600	\$	4,400		
GREAL	5.77%	\$	800	\$	1,200	\$	800	\$	1,200	\$	4,000		
History	3.85%	\$	1,200			\$	1,600	\$	800	\$	3,600		
IPC	3.85%	\$	800	\$	400	\$	800	\$	800	\$	2,800		
Journalism	1.92%	\$	800					\$	400	\$	1,200		
Mathematics	1.92%	\$	3,200	\$	2,000	\$	1,200	\$	400	\$	6,800		
Philosophy	1.92%	\$	800	\$	1,200	\$	1,600	\$	400	\$	4,000		
Physics	1.92%	\$	1,600	\$	800	\$	800	\$	400	\$	3,600		
Political Science	5.77%	\$	800			\$	1,600	\$	1,200	\$	3,600		
Popular Culture	3.85%	\$	2,000	\$	2,000	\$	1,200	\$	800	\$	6,000		
Psychology	13.46%	\$	4,800	\$	3,600	\$	5,600	\$	2,800	\$	16,800		
Romance Languages	7.69%			\$	800	\$	1,600	\$	1,600	\$	4,000		
Sociology	17.31%	\$	2,400	\$	2,800	\$	2,400	\$	3,600	\$	11,200		
Telecommunications	3.85%			\$	1,200	\$	800	\$	800	\$	2,800		
Theater	1.92%	\$	800	\$	800	\$	800	\$	400	\$	2,800		
Total A&S	100.00%	\$ 2	28,800	\$	25,600	\$:	31,600	\$:	20,800	\$	86,000	53.6%	44.9%
Total Number of Awards			72		64		79		52		267	•	55.7%

Page 2

College of Business Admin.		YEAR/ \$ AMT.	YEAR/ \$ AMT.	YEAR/ \$ AMT.	\$ AMT. C	OTAL OLL/DEPT	_	
	% College	1997-98	1998-99	1999-00	2000-01		% of FY01 % of 4 Year	r
	Total FY01				_		Funds Total	
AMIS	0.00%	\$ 400	\$ 1,200	\$ 400	\$	-		
ASOR	0.00%	\$ 800	\$ 400		\$,		
ECON	25.00%	\$ 1,600		\$ 1,600	\$ 800 \$	•		
FIN	37.50%	\$ 400	\$ 400	\$ 400	\$ 1,200 \$	•		
LSIB	12.50%	\$ 400	\$ 400		\$ 400 \$	•		
MKT	25.00%		\$ 1,600	\$ 2,000	\$ 800 \$	4,400		
Total CBA	100.00%	\$ 3,600	\$ 4,000	\$ 4,400	\$ 3,200 \$	12,000	8.2% 6.3%	<u>-</u>
Total Number of Awards		9	10	10	8	37	7.7%	6
	% College	YEAR/ \$ AMT.	YEAR/ \$ AMT.	YEAR/ \$ AMT.		OTAL OLL/DEPT	% of FY01 % of 4 Year	r
College of Education/HD	Total FY01	1997-98	1998-99	1999-00	2000-01		Funds Total	
EDAS	7%			\$ 400	\$ 400 \$	800		
EDFI	14%	\$ 2,400	\$ 2,000	\$ 1,600	\$ 800 \$			
EDCI	0%	\$ 800	\$ 1,200	, , ,	\$	•		
EDSE	0%	\$ 800	\$ 400		\$	1,200		
EDTL	7%	*	*	\$ 400	\$ 400 \$	-		
FCS	36%	\$ 2,000	\$ 3,600	\$ 2,800	\$ 2,000 \$			
HIED/CSP	0%	\$ 1,200	\$ 800	\$ 800	\$	· ·		
HMSLS	0%	\$ 1,600	\$ 2,400	\$ 400	\$	4,400		
KNS	7%	. ,	. ,	\$ 2,000	\$ 400 \$	-		
SMRT	29%			\$ 1,600	\$ 1,600 \$	•		
Total EDHD	100%	\$ 8,800	\$ 10,400	\$ 10,000	\$ 5,600 \$	29,200	14.4% 15.2%	<u>-</u>
Total Number of Awards		22	26	25	14	87	18.2%	6

Page 3

	% College	YEAR/ \$ AMT.	YEAR/ \$ AMT.	YEAR/ \$ AMT.	YEAR/ \$ AMT.	TOTAL COLL/DEPT	% of FY01 % of 4 Year
College of Health & Hum.Ser.	Total	1997-98	1998-99	1999-00	2000-01		Funds Total
CDIS	46%	\$ 400	\$ 1,600	\$ 400	\$ 2,400	\$ 4,800	
CRJU	15%			\$ 1,200	\$ 800		
ENVH	0%			\$ 1,200		\$ 1,200	
GERO	23%	\$ 800		\$ 800	\$ 1,200	\$ 2,800	
SOWK	15%				\$ 800	\$ 800	
MEDT	0%	\$ 400	\$ 400			\$ 800	
Total CHHS	100%	\$ 1,600	\$ 2,000	\$ 3,600	\$ 5,200	\$ 12,400	13.4% 6.5%
Total Number of Awards		4	5	9	13	3 31	6.5%
		YEAR/	YEAR/	YEAR/	YEAR/	TOTAL	
	% College	\$ AMT.	\$ AMT.	\$ AMT.	\$ AMT.	COLL/DEPT	_ % of FY01 % of 4 Year
College of Musical Arts	Total	1997-98	1998-99	1999-00	2000-01		Funds Total
MUCH	43%	\$ 1,200	\$ 1,600	\$ 1,200	\$ 1,200	\$ 5,200	
MUED	29%	\$ 2,000	\$ 1,600	\$ 1,600	\$ 800	\$ 6,000	
MUPS	29%	\$ 1,600	\$ 400	\$ 2,400	\$ 800	\$ 5,200	
Total CMA	100%	\$ 4,800	\$ 3,600	\$ 5,200	\$ 2,800	\$ 16,400	7.2% 8.6%
Total Number of Awards		12	9	13	7	7 41	8.6%

Ρ	aq	е	4

College of Technology	% College Total	YEA \$ AN 1997	ИT.	YEA \$ Al		\$	AR/ MT. 9-00	\$ A	AR/ MT. 00-01	TO1 COI	TAL LL/DEPT	_% of FY01 Funds	% of 4 Year Total
Technology Systems VCTE	33% 67%	\$ \$	400 400	\$	400	\$	400 800	\$ \$	400 800		1,200 2,400		
Total CT	100%	\$	800	\$	400	\$ 5 1	1,200	\$	1,200	\$	3,600	3.1%	1.9%
Total Number of Awards			2		1		3		3	3	9	•	1.9%
Libraries and Learning Resources		YEA \$ AN 1997	ИT.	YEA \$ A 199		\$ A۱	AR/ MT. 9-00	\$ A	AR/ MT. 00-01	TO1	TAL LL/DEPT	_% of FY01 Funds	% of 4 Year Total
LLR		\$ 1	1,200			\$ 3	800			\$	2,000		
Total LLR		\$ 1	1,200	\$	-	\$ 5	800			\$	2,000		1.0%
Total Number of Awards			3		0		2		C)	5	i	1.0%
		YEA \$ AN 1997	ИT.	YEA \$ Al		\$	AR/ MT. 9-00	\$ A	AR/ MT. 00-01	TO1	TAL LL/DEPT	_% of FY01 Funds	% of 4 Year Total
Graduate College SPPC		\$	400							\$	400		
Total GC		\$	400							\$	400		0.2%
Total Number of Awards			1								1		0.2%
Total Number of Awards		1	25		115	1	42		97		479]	
GRAND TOTAL		\$ 50	0,000	\$ 4	6,000	\$ 5 5 6	6,800	\$ 3	8,800	\$	191,600]	

	FRC TRAVEL GRANT ACT FY 2000/2001	TVITY	College:	A&S
SPAR No.	Investigator	Project Short Title	Status and Date	Award
		BIOL		
01072	R. Michael McKay	Further Evidence of Trace Element Limitation of Phytoplankton Growth in Pelagic Lake Erie	Approved	\$400
			12/20/2000	
01120	Paul Moore	Habitat Structure, Hydrodynamics, and Chemical Orientation in Stream Systems	Approved	\$400
			4/18/2001	
01059	Daniel Pavuk	Relative Abundances and Species Diversities of Predatory Insects in Row Crop Agroecosystems:	Denied	\$0
		Effects of Noncrop Habitats	11/15/2000	
ТОТ	TAL: BIOL			\$800
		СНЕМ		
01077	William Scovell	A Model for the Repressor/Coactivator Role of HMG-1 in Transcriptional Regulation	Approved	\$400
			12/20/2000	
тот	TAL: CHEM			\$400
		CS		
01017	Subramaniam Ramakrishnan	A Process for Automated Genetic Sequence Retrieval and Alignment: An Application in Biological Sciences	Approved	\$400
			11/15/2000	
тот	TAL: CS			\$400
		ETHN		
01079	Eithne Luibheid	Rape and the US Border	Approved	\$400
			1/17/2001	
TOI	TAL: ETHN			\$400
		GEOG		
01095	Jeffrey Gordon	Online Antiques Auctions	Approved	\$400
01000	temey dorden			Ų 100
			2/21/2001	
01092	Kefa Otiso	Information Technology and Socioeconomic Development in Africa	Approved	\$400
			2/21/2001	
01097	Arthur Samel	China Rainfall Interannual Variations: Dependence on the Annual Cycle and Surface Anomalies	Approved	\$400
		J	2/21/2001	
01093	Yu Zhou	Using GIS to Detect PCB Contamination Sources in Ottawa River, Ohio	Approved	\$400
		Ottawa Miver, Olilo	2/21/2001	
TOI	TAL: GEOG			\$1,600
	G204	CEOL		,000
01025	James Evans	GEOL Modification of Mississippian Paleokarst (Leadville	Approved	\$400
UIULJ	James Evalis	Limestone) by Infiltration of Pennsylvanian Loess		3400
		(Molas Formation), Paradox Basin, Southwest Colorado	11/15/2000	

	FRC TRAVEL GRANT A FY 2000/2001	ACTIVITY	College:	A&S
SPAR No.	Investigator	Project Short Title	Status and Date	Award
01039	Charles Onasch	Paleoliquefaction and Related Features in Silurian Carbonates of Northwest Ohio and Southeast Michigan	Approved	\$400
01074	Kurt Panter	Evidence for a Cretaceous Antarctic Plume ("Erebus Plume") in New Zealand	11/15/2000 Approved	\$400
			12/20/2000	
01043	Margaret Yacobucci	Neogastroplites Meets Metengonoceras: Morphological Response of an Endemic Hoplitid	Approved	\$400
	Mowry Sea	11/15/2000		
TO	TAL: GEOL			\$1,600
		GREAL		
01123	Geoffrey Howes	The Politics of Rhetoric in Some Recent Austrian Essays	Approved	\$400
			4/18/2001	
01031	Edgar Landgraf	Self-Positing Selves. Autonomy and Artistic Creativity in Goethe and Moritz	Approved	\$400
			11/15/2000	
01023	Timothy Pogacar	Anatolii Pristavkin's Nochevala tuchka zolotaia: A Stalinist Tragedy	Approved	\$400
		• •	11/15/2000	
TO	TAL: GREAL			\$1,200
		HIST		
01056	Robert Buffington	Touch of Evil: Public Narrative, Public Policy, and the Cultural Politics of Prohibition	Approved	\$400
			12/20/2000	
01108	James Forse	Patterns of Acting Troupes in the Reign of Elizabeth I	Approved	\$400
			3/21/2001	
TO	TAL: HIST			\$800
		IPC		
01044	Lynda Dixon	The Voices Behind the Locked Doors: Women Inmates Sharing Their Lives	Approved	\$400
		Unlocking the Doors for Incarcerated Women: Performance and Roundtable for Action	11/15/2000	
01062	Paige Edley	Intersubjectivity and Ethnography: The Researcher's Ethical Responsibility to Research Participants	Approved	\$400
			12/20/2000	
TO	TAL: IPC			\$800
		JOUR		
01113	Catherine Cassara	"To The Edge of America": U.S. Newspaper Coverage of the 1939 Voyage of Jewish Refugees Aboard the S.S.	Approved	\$400
		St. Louis	3/21/2001	
TO	TAL: JOUR			\$400
			-	

	FRC TRAVEL GRAN FY 2000/20		College:	A&S
SPAR No.	Investigator	Project Short Title	Status and Date	Award
		матн		
01048	David Meel	A Case Study of Adjustment: Looking at a Graduate Teaching Assistant's Struggles	Approved	\$400
			11/15/2000	
TO	TAL: MATH			\$400
		PHIL		
01080	Sara Worley	Whether Mind Matters Does Not Matter	Approved	\$400
			1/17/2001	
тот	TAL: PHIL			\$400
		PHYS		
01038	Bruno Ullrich	Absorption Dichroism of Thin CdS Films Formed by Pulsed Laser Deposition	Approved	\$400
			11/15/2000	
01100	Haowen Xi	Computational Explorations of Kauffman Boolean	Denied	\$0
		Networks and Their Fitness Enhancing Properties	3/21/2001	
TO	TAL: PHYS			\$400
		POLS		
01082	Glen Biglaiser	The Determinants of Privatization in Latin America	Approved	\$400
			1/17/2001	
01096	David Jackson	The Influence of Polka Music on the Construction of the Polish American Community in the 1950's	Approved	\$400
		the Polish American Community in the 1950 S	2/21/2001	
01021	Neal Jesse	International Institutions and Nationalist Conflicts: Overlanding Identities and Peopled Severnights.	Withdrawn	\$0
		Overlapping Identities and Pooled Sovereignty 2) Party System Change: Toward a New Century of Competition	11/15/2000	
01087	Neal Jesse	Voter Coordination and Electoral Manipulation: Evidence from European Democracies	Approved	\$400
			2/21/2001	
TO	TAL: POLS			\$1,200
		POPC		_
01041	Christopher Geist	"Traditional Foodways Presentations at Colonial Williamsburg: Helping the Public to Encounter	Approved	\$400
		Eighteenth-Century Virginians"	11/15/2000	
01042	Hai Ren	The Chinese Theme Park as a Public Culture: Accumulation and Worldiness	Approved	\$400
			11/15/2000	
TO	TAL: POPC			\$800
		PSYC		·
01078	Richard Anderson	The Role of Analog Representation in Memory-Based Sequence Smoothing	Approved	\$400
			12/20/2000	

	FRC TRAVEL GRANT AC FY 2000/2001	CTIVITY	College:	A&S
SPAR No.	Investigator	Project Short Title	Status and Date	Award
01115	Robert Carels	Ecological Momentary Assessment of Temptation and Lapse in Dieting	Denied 4/18/2001	\$0
01028	Dale Klopfer	Entrainment of Attention and Performance on the Stroop Task	Approved 11/15/2000	\$400
01065	Annette Mahoney	 The Association Between the Parenting Alliance and Parenting Behaviors in Families of Clinic-Referred Children Child-to-Parent Physical Aggression in a 	Approved 12/20/2000	\$400
01122	Dara Musher-Eizenman	 Self-Esteem as as Predictor or Substance Use in an Elementary School Sample Competent Behaviors and Self-Perceptions as Predictors of Problem Behaviors Among Inner-City 	Denied 4/18/2001	\$0
01052	William O'Brien	1) A Functional Analytic Approach to the Assessment and Treatment of Behavior Therapy 2) The Development and Psychometric Evaluation of the Dieting Behavior Scale	Approved 12/20/2000	\$400
01060	Kevin Pang	 Age-Related Changes in the Spontaneous Timing of Senescence Accelerated Mice as Measured by Run-Wheel Behaviors Time Dependent Effect of MS-DB Stimulation on 	Approved 12/20/2000	\$400
01119	Steven Rogelberg	Using the Internet/Intranet to Collect Data for Organizational Research	Approved 4/18/2001	\$400
01124	Carlla Smith	A Comprehensive Method for the Assessment of Industrial Injury Events	Approved 4/18/2001	\$400
TO	TAL: PSYC			\$2,800
		ROML		
01037	Carlo Celli	"Benigni and Schopenhauer"	Approved 11/15/2000	\$400
01084	Mark Hernandez	Remaking the Corrido for the 1990's: Maldita Vecindad's El Barzon	Approved 1/17/2001	\$400
01057	Nathan Richardson	Francoist/Socialist Place & the Dark Spaces of Munoz Molina's Bettenbous	Approved 12/20/2000	\$400
01111	Opportune Zongo	Repositioning Traditional Issues in Francophone African Women's Writing	Approved 3/21/2001	\$400
TO	TAL: ROML			\$1,600
		SOC		_
01069	Jacob Adetunji	 Determinants of Unrealized Access to Needed Health Care Among Adults in the US Determinants of the Survival Gap Between the Infants of Educated Black and White Mothers in the US 	Withdrawn 12/20/2000	\$0

	FRC TRAVEL GRANT A FY 2000/2001	ACTIVITY	College:	A&S
SPAR No.	Investigator	Project Short Title	Status and Date	Award
01105	Susan Brown	1) Child Well-Being in Cohabiting Unions2) When Work Becomes Home: A Test of the Time Bind	Approved	\$400
		Hypothesis	3/21/2001	
01066	Stephen Cernkovich	Limitations of "The Good Marriage Effect" on Desistance	Approved	\$400
		Desistance	12/20/2000	
01076	Stephen Demuth	Family Structure Effects on Adolescent Delinquency	Approved	\$400
			12/20/2000	
01022	Jeffrey Houser	Dating Relationships and Fertility Behaviors of Disabled Adolescents	Denied	\$0
		Disabled Adolescents	8/16/2000	
01075	Jeffrey Houser	Houser Dating Relationships and Fertility Behaviors of	Approved	\$400
	Disabled Adolescents	12/20/2000		
01073	Joseph Jacoby The Endurance of Correctional Institutions: A Case	Approved	\$400	
		Study	12/20/2000	
01068	Catherine Kaukinen	What Police Do in Response to Reports of Violence	Approved	\$400
			12/20/2000	
01067	Gary Lee	Widowhood, Depression, and Gender: A Longitudinal	Approved	\$400
		Study	12/20/2000	
01098	I-Fen Lin	Changes in Patterns of Intergenerational Transfers in	Approved	\$400
		Taiwan	2/21/2001	
01081	Wendy Manning	Children and the Stability of Parental Relationships	Approved	\$400
			1/17/2001	
тот	YAL: SOC			\$3,600
		ТСОМ		
01116	Charles Hoy	1) A Pilot Study of Television, Homosecuality and the Gatekeepers	Approved	\$400
		Inclusion or Exclusion: Gays, Lesbians and the Electronic Media	3/21/2001	
01118	Thomas Mascaro	 An Intellectual Uplift to Production Courses: Incorporating the Monograph 	Denied	\$0
		2) Another Gauge for Evaluating History: Does it Pass the Respect Test?	4/18/2001	
01019	Srinivas Melkote	Application of Diffusion Theory in Developing Countries	Approved	\$400
			11/15/2000	
01089	Ewart Skinner	Foreign Television and the Shaping of Youth Culture in Kenya: Critical Considerations in African Media	Denied	\$0
		Research	12/20/2000	
тот	TAL: TCOM			\$800

	FRC TRAVEL GRANT FY 2000/2001		College:	A&S
SPAR No.	Investigator	Project Short Title	Status and Date	Award
01047	Lesa Lockford	THEA Writing Vulnerability: Disclosure as Scholarly Access	Approved 11/15/2000	\$400
TO	TAL: THEA			\$400

TOTAL: A&S \$20,800

	FRC TRAVEL GRANT A FY 2000/2001	ACTIVITY	College:	СВА
SPAR No.	Investigator	Project Short Title	Status and Date	Award
		AMIS		
01109	Alan Lord	The Usefulness of Cost Allocations: An Experimental Investigation	Denied	\$0
		in congunon	3/21/2001	
TO	TAL: AMIS			\$0
		ECON		
01063	Mary Ellen Benedict	Gender Inequality and Economic Growth Revisited: The Impact of Gender When Culture is Considered	Approved	\$400
		The impact of Gender when Culture is considered	12/20/2000	
01064	Lisa Wilder	Poverty and the Elderly in Estonia	Approved	\$400
			12/20/2000	
			12/20/2000	
	TAL: ECON			\$800
		FIN		
01090	Chris Hughen	Who are the Noise Traders?	Approved	\$400
			2/21/2001	
01086	Francis Laatsch	Nominal Rates, Real Rates, and Expected Inflation: The U.S. Experience with Inflation-Indexed Bonds	Approved	\$400
		•	2/21/2001	
01125	Terry Richardson	Option Listing and the Cross-Autocorrelation Structure of Stock Returns	Approved	\$400
			4/18/2001	
TO	TAL: FIN			\$1,200
		LSIB		
01091	Nancy Kubasek	A Proposal for a Redefinition of Public Use	Approved	\$400
			2/21/2001	
TO	TAL: LSIB			\$400
		МКТ		
01083	Dwayne Gremler	An Empirical Examination of the Antecedents and Consequences of Attitudes Toward Student Satisfaction	Approved	\$400
		Guarantees	1/17/2001	
01046	Gregory Rich	An Empirical Examination of Technophobia Among Salespeople and its Resulting Impact on Role	Approved	\$400
		Ambiguity and Role Conflict	11/15/2000	
TO	TAL: MKT			\$800
				+ 300

TOTAL: CBA \$3,200

	FRC TRAVEL GRANT A FY 2000/2001	CTIVITY	College:	CHHS
SPAR No.	Investigator	Project Short Title	Status and Date	Award
		CDIS		
01049	Elizabeth Burroughs	Iowa Tests of Basic Skills Performance in 4th Graders with SLI	Approved	\$400
			12/20/2000	
01029	Alexander Goberman	Articulation Rate in Parkinsonian Dysarthria: Effects of	Approved	\$400
		Medication Cycle	11/15/2000	
01071	Lynne Hewitt	Choosing an Intervention Strategy for Pragmatic	Approved	\$400
		Language Disorders in Autism	12/20/2000	
01070	Linda Petrosino	Arabic Speakers' Speaking Fundamental Frequency: A	Approved	\$400
		Comparative Study	12/20/2000	
01032	Jeffrey Searl	Phoneme Intelligibility in Tracheoesophageal Speech	Approved	\$400
01032	Jenrey Searr			9400
			11/15/2000	
01045	Larry Small	Gender, Age and Dialect Identification of Tracheoesophageal Speakers	Approved	\$400
			11/15/2000	
ТО	TAL: CDIS			\$2,400
		CRJU		
01026	Jefferson Holcomb	"Bad Time" in Ohio's Correctional System	Approved	\$400
			11/15/2000	
01027	Marian Williams	Implementing Domestic Violence Prevention in Appalachia	Approved	\$400
		Арранастна	11/15/2000	
то	TAL: CRJU			\$800
		GERO		
01035	J. Steven Fulks	Fear of Victimization by Crime: The Case of a Midwestern County	Approved	\$400
		,	11/15/2000	
01036	Nancy Orel	Qualitative Analysis of Grandchildren's Experiences of the Multigenerational Caregiving Environment	Approved	\$400
		and managementational Careginnia Environment	11/15/2000	
01034	John Schumacher	Confronting Cognitive Impairment in the Emergency Department (ED): Perspectives of Emergency	Approved	\$400
	Physicians		11/15/2000	
то	TAL: GERO			\$1,200
		SOWK		
01094	Wenjui Han	Early Maternal Employment and Child Outcomes	Approved	\$400
			2/21/2001	

FRC TRAVEL GRANT ACTIVITY FY 2000/2001			College:	CHHS
SPAR No.	Investigator	Project Short Title	Status and Date	Award
01030	Chein-Chung Huang	The Effect of Child Support on Welfare Exits and Re-Entries	Approved	\$400
			11/15/2000	
то	TAL: SOWK			\$800

TOTAL: CHHS \$5,200

	FRC TRAVEL GRANT FY 2000/200		College:	CMA
SPAR No.	Investigator	Project Short Title	Status and Date	Award
		MUCH		
01020	Burton Beerman	Master Classes and Workshops for Hungarian Clarinet Society	Withdrawn	\$0
			11/15/2000	
01117	David Harnish	Contemporary Negotiations in Music Composition in Modern Bali	Approved	\$400
			3/21/2001	
01114	Mikel Kuehn	Performance ofremembrance of things past	Approved	\$400
			3/21/2001	
01088	Elainie Lillios	Earth Ascending: A Composition in Three Movements for Female Voice, Electroacoustic Music, and Video	Approved	\$400
			2/21/2001	
TO	TAL: MUCH			\$1,200
		MUED		
01024	Joyce Gromko	Scaffolding the Creative Process: Provoking the "Muse that Sings"	Approved	\$400
			11/15/2000	
01051	Isabel O'Hagin	Music Education Preservice Teachers' Observations of Young Children Engaged in Musical Play	Approved	\$400
			12/20/2000	
TO	TAL: MUED			\$800
		MUSP		
01099	Velvet Brown	World Premiere Performance of Concerto for Tuba by Libby Larsen	Approved	\$400
			12/20/2000	
01110	Virginia Marks	Pedagogy Staurday: Relating to the Gifted	Approved	\$400
			3/21/2001	
TO	TAL: MUSP			\$800

TOTAL: CMA \$2,800

	FRC TRAVEL GRANT A FY 2000/2001	ACTIVITY	College:	EDHD
SPAR No.	Investigator	Project Short Title	Status and Date	Award
1101	J	EDAS		
01053	Judy Alston	Examining Prospective Administrators Unconscious Person Perceptions of Culturally Diverse Individuals	Approved	\$400
			12/20/2000	
TO	TAL: EDAS			\$400
		EDFI		
01107	Margaret Booth	Swazi Children's Families as Reflected in Their Drawings: The Impact of the Home Environment	Approved	\$400
			3/21/2001	
01054	Alexander Sidorkin	The Existential Problem of Education	Approved	\$400
			12/20/2000	
тот	TAL: EDFI			\$800
		EDTL		
01085	Lena Ballone	Helping Pre-Service Teachers Integrate Technology into Elementary Classes	Approved	\$400
			1/17/2001	
TO	TAL: EDTL			\$400
-		FCS		
01127	Jean Gerard	Cumulative Risk and Youth Problem Behaviors Through the Lens of Gender and Ethnicity	Approved	\$400
			4/18/2001	
01121	Jacqueline Guzell	Perceived Control Over Caregiving: Association with Mothers' and Fathers' Interactions with Their	Approved	\$400
		12-Month-Old Infants	4/18/2001	
01050	Stephen Horowitz	Research Publication & Access: A Guide to Indexes &	Approved	\$400
		Health Education Journals	12/20/2000	
01102	Younghee Kim	Association of Smoking and Obesity with Serum Lipids	Approved	\$400
		and Antioxidants Levels in Adults: NHANESIII	3/21/2001	
01101	Molly Laflin	Research Publication & Access: A Guide to Indexes &	Denied	S0
	, and the second second	Health Education Journals	3/21/2001	
			3/ 21/ 2001	
01040	Laura Landry-Meyer	Grandparents Raising Grandchildren: We're Family Too!; Family Rituals & Routines	Approved	\$400
			11/15/2000	
TO	TAL: FCS			\$2,000
		HIED/CSP		
01106	Robert Debard	Managing Resources in Student Affairs	Denied	\$0
			3/21/2001	
тот	TAL: HIED/CSP			\$0

FRC TRAVEL GRANT ACTIVITY FY 2000/2001			College: EDHI	
SPAR No.	Investigator	Project Short Title	Status and Date	Award
		KNS		
01126	Patricia Shewokis	Does Experience and Contextual Interference Affect the Learning of Anticipation Timing Tasks?	Approved	\$400
			4/18/2001	
ТОТ	AL: KNS			\$400
		SMRT		
01061	Bonnie Berger	Paradoxical Mood Changes Associated with Physical Activity	Approved	\$400
			12/20/2000	
01103	Jacquelyn Cuneen	Genderized Aspects of Sport-Related Advertising in Print and WWW Media	Approved	\$400
			3/21/2001	
01055	Julie Lengfelder	Emerging Commercial Recreation Technology and Trends	Approved	\$400
			12/20/2000	
01104	Raymond Schneider	Assessing the Impact of NCAA Limitations to Student-Athletes: Athletes and Their Signatures	Approved	\$400
		Ü	3/21/2001	
тот	AL: SMRT			\$1,600

TOTAL: EDHD \$5,600

FRC TRAVEL GRANT ACTIVITY FY 2000/2001			College:	ТСН	
SPAR No.	Investigator	Project Short Title	Status and Date	Award	
		TSYS			
01112	David Border	Hard Drive and File Systems Configuration in a Dual Boot Linux Environment	Denied	\$0	
			3/21/2001		
01015	Sri Kolla	Robust Feedback Control Systems	Approved	\$400	
			11/15/2000		
TO	TAL: TSYS			\$400	
		VCTE			
01058	Stan Guidera	Asynchronous Teaching on the Web: An Analysis of Online Instruction Effectiveness in Technology and	Approved	\$400	
		Related Fields	12/20/2000		
1033	Andreas Luescher	Linking Education and Career: Portfolio and Presentation in a 21st Century Technical Curriculum	Approved	\$400	
		,	11/15/2000		
TO	TOTAL: VCTE				

TOTAL: TCH \$1,200

GRAND TOTAL AWARDED FY 00/01: \$38,800

FRC RESEARCH INCENTIVE GRANT ACTIVITY FY 2000/2001			College:	A&S
SPAR No.	Investigator	Project Short Title	Status and Date	Award
		BIOL		
RIG01-08	Juan Bouzat	Spontaneous Mutation Accumulation and the Extinction of Small Populations	Approved	\$7,000
			1/19/2001	
RIG01-01	Moira van Staaden	DNA Sequencing of Pneumorid Nuclear Genes	Approved	\$7,000
			1/19/2001	
TOT	AL: BIOL			\$14,000
		СНЕМ		. ,
RIG01-12	Pavel Anzenbacher	Toward Nanosensor Architectures	Approved	\$7,000
KIGUI-12	i avei Alizelibachei			\$7,000
			1/19/2001	
RIG01-07	Vladimir Popik	Development of Two-Photon Nucleases Based on Phtotactivatable Enediynes	Approved	\$7,000
		·	1/19/2001	
TOT	AL: CHEM			\$14,000
	·	ENG		
RIG01-06	Sheri Wells-Jensen	Cross-Linguistic Corpus Creation Project	Approved	\$7,000
111401 00		· ·		07,000
			1/19/2001	
TOT	AL: ENG			\$7,000
		GEOG		
RIG01-13	Kefa Otiso	Second Generation African Immigrants in the US	Denied	\$0
			1/19/2001	
TOT	AL: GEOG			\$0
	all. aloa	MATRI		
RIG01-02	John Chen	MATH Evaluating the Reliability of Composite Systems	Denied	\$0
			1/19/2001	
			17 107 2001	
TOT	AL: MATH			\$0
		PHYS		
RIG01-03	Bruno Ullrich	Determination of Essential Time Constants of a Hybrid Bistable Device Realized by Light Beam Interaction in	Approved	\$7,000
		CdS	1/19/2001	
TOT	AL: PHYS			\$7,000
		PSYC		
RIG01-11	Anne Gordon	Altruistic Versus Egoistic Lies: An Examination of the	Denied	\$0
		Conditions Under Which They are Told and Forgiven	1/19/2001	
			1, 10, 2001	
TOT	AL: PSYC			\$0
		TOTAL ACC		049.000

TOTAL: A&S \$42,000

FRC RESEARCH INCENTIVE GRANT ACTIVITY FY 2000/2001			College:	СВА
SPAR No.	Investigator	Project Short Title	Status and Date	Award
		AMIS		
RIG01-09	Andreas Nicolaou	Post-Implementation Review of Enterprise-Wide Accounting Information Systems: The Role of System	Denied	\$0
		Integration	1/19/2001	
TOT	AL: AMIS			\$0
		TOTAL: CBA		\$0

FRC RESEARCH INCENTIVE GRANT ACTIVITY FY 2000/2001			College:	СННЅ
SPAR No.	Investigator	Project Short Title	Status and Date	Award
		GERO		
RIG01-05	Nancy Orel	Research Focusing on Gay, Lesbian, and Bisexual Elders	Approved	\$6,000
			1/19/2001	
TOTA	AL: GERO			\$6,000
		SOWK		
RIG01-04	Chein-Chung Huang	The Effects of Child Support Enforcement on Nonmarital Childbearing	Withdrawn	\$0
			1/19/2001	
TOTA	AL: SOWK			\$0

TOTAL: CHHS \$6,000

FRC RESEARCH INCENTIVE GRANT ACTIVITY FY 2000/2001			College:	CMA
SPAR No.	Investigator	Project Short Title	Status and Date	Award
		MUCH		
RIG01-10	Elainie Lillios	The Aaron Copland Fund for Music: A BGSU Computer Music Compact Disc Project	Denied	\$0
			1/19/2001	
тот	AL: MUCH			\$0

TOTAL: CMA \$0

GRAND TOTAL AWARDED FY 00/01: \$48,000